# Bussmann<sup>\*</sup>

# JKS - 600Vac, 1-60A, Fast-Acting Fuses



**Description:** Advanced protection Class J curent-limiting, fast-acting fuses.

Catalog Symbol: JKS-(amp)

Ratings:

Volts - 600Vac

Amps - 1-60A

IR - 200kA Vac RMS Sym.

#### **Agency Information:**

CE, UL Listed, Std. 248-8, Class J, Guide JDDZ, File E4273 CSA Certified, C22.2 No. 248.8, Class 1422-02, File 53787

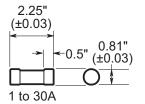
#### Catalog Numbers (amps)

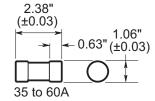
JKS-1	JKS-8	JKS-30	
JKS-2	JKS-10	JKS-35	
JKS-3	JKS-12	JKS-40	
JKS-4	JKS-15	JKS-45	
JKS-5	JKS-20	JKS-50	
JKS-6	JKS-25	JKS-60	

#### **Carton Quantity:**

Amp Rating	Carton Qty.	
1–60	10	

#### **Dimensions - in**





#### Features:

- Provides 10X better current limitation to help prevent equipment damage caused by short-circuit events.
- 200kA Interrupting rating complies with NEC® Section 110.9 for today's large capacity systems.
- Fast-acting fuse helps prevent equipment damage caused by short-circuit events.
- Ideal for critical industrial or commercial applications that have specific current limitation requirements.

#### **Recommended Fuse Blocks and Holders**

Fuse Amps	1-Pole	2-Pole	3-Pole			
	Open Blocks					
0-30	J60030-1_	J60030-2_	J60030-3_			
35-60	J60060-1_	J60060-2_	J60060-3_			
	"Pyram	id" Blocks				
0-30	_	_	JP60030-3_			
	CH Seri	es Holders				
0-30	CH30J1_	CH30J2_	CH30J3_			
35-60	CH60J1_	CH60J2_	CH60J3_			
Safety J™ Holders						
0-30	JT60030_	_	_			
35-60	JT60060_	_	_			

For additional information on the Class J fuse blocks and holders, see data sheets # 1114 (open blocks), #1108 (pyramid blocks), # 2144 (CH Series) and # 1152 (Safety J).

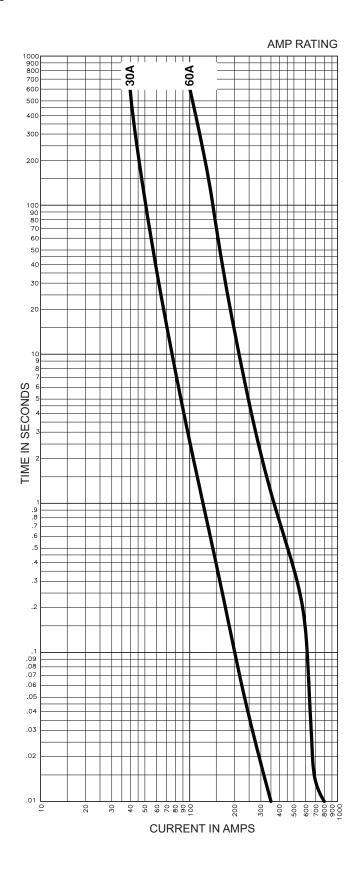
#### **Fuse Reducers For Class J Fuses**

Equipment	Desired Fuse	Catalog Numbers
Fuse Clips	(Case) Size	(Pairs)
60A	30A	J-63
100A	30A	J-13
	60A	J-16
200A	60A	J-26 <sup>†</sup>

<sup>†</sup> Not for bolt-in applications.

# JKS - 600Vac, 1-60A, Fast-Acting Fuses

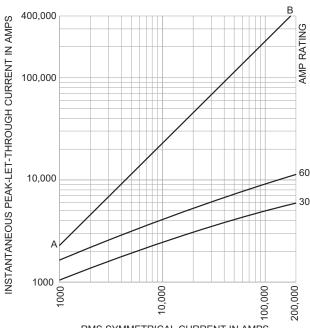
**Time-Current Curves - Average Melt** 





# JKS - 600Vac, 1-60A, Fast-Acting Fuses

#### **Current-Limitation Curves**



RMS SYMMETRICAL CURRENT IN AMPS
A-B = ASYMMETRICAL AVAILABLE PEAK (2.3 X SYM RMS AMPS)

#### **Current-Limiting Effects**

Prosp.	Let-Through Current			
S.C.C.	(Apparent RMS Syn	(Apparent RMS Symmetrical Vs. Fuse Rating)		
_	30A	60A		
5000	1000	1000		
10,000	1000	2000		
15,000	1000	2000		
20,000	1000	2000		
25,000	2000	3000		
30,000	2000	3000		
35,000	2000	3000		
40,000	2000	3000		
50,000	2000	3000		
60,000	2000	3000		
70,000	2000	3000		
80,000	2000	3000		
90,000	2000	4000		
100,000	2000	4000		
150,000	2000	5000		
200,000	3000	5000		

The only controlled copy of this Data Sheet is the electronic read-only version located on the Bussmann Network Drive. All other copies of this document are by definition uncontrolled. This bulletin is intended to clearly present comprehensive product data and provide technical information that will help the end user with design applications. Bussmann reserves the right, without notice, to change design or construction of any products and to discontinue or limit distribution of any products. Bussmann also reserves the right to change or update, without notice, any technical information contained in this bulletin. Once a product has been selected, it should be tested by the user in all possible applications.



## JKS - 600Vac, 70-600A, Fast-Acting Fuses



**Description:** Advanced protection Class J current-limiting, fast-acting fuses.

Catalog Symbol: JKS-(amp)

#### Ratings:

Volts - 600Vac

Amps -70-600

IR - 200kA Vac RMS Sym.

#### **Agnecy Information:**

CE, UL Listed Class J (Guide # JDDZ, File # E4273)

CSA HRCI-J (Class 1422-02, File # 53787)

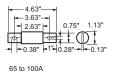
#### Catalog Numbers (amps)

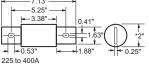
JKS-70	JKS-125	JKS-250	JKS-500	
JKS-80	JKS-150	JKS-300	JKS-600	
JKS-90	JKS-175	JKS-350		
JKS-100	JKS-200	JKS-400		
JKS-110	JKS-225	JKS-450		

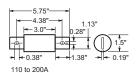
#### **Carton Quantity:**

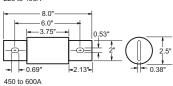
Amp Rating	Carton Qty.	
70–100	5	
110–600	1	

#### **Dimensions - in**









#### Features:

- Provides 10X better current limitation to help prevent equipment damage caused by short-circuit events.
- 200kA Interrupting rating complies with NEC<sup>®</sup> Section 110.9 for today's large capacity systems.
- Fast-acting fuse helps prevent equipment damage caused by short-circuit events.
- Ideal for critical industrial or commercial applications that have specific current limitation requirements.

#### **Recommended Fuse Blocks**

Fuse Amps	1-Pole	2-Pole	3-Pole
70-100	JM60100-1CR	JM60100-2CR	JM60100-3CR
110-200	JM60200-1CR	JM60200-2CR	JM60200-3CR
225-400	JM60400-1CR	JM60400-2CR	JM60400-3CR
450-600	JM60600-1CR	JM60600-2CR	JM60600-3CR

For additional information on the JM Series of fuse blocks, see product brochure # 3192.

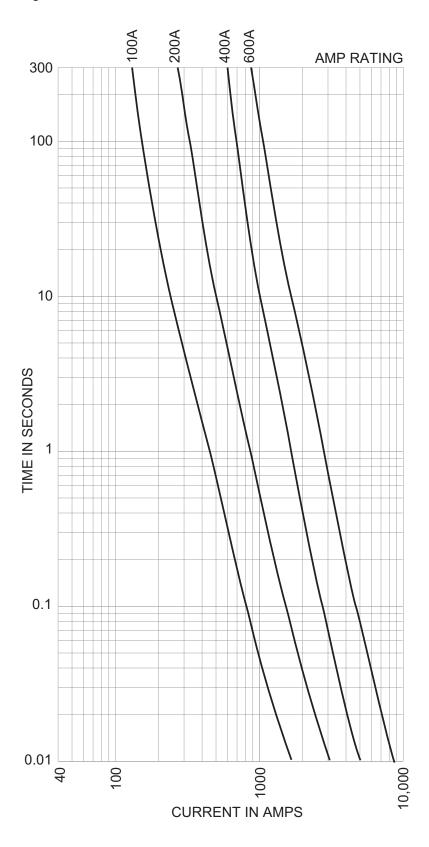
## **Fuse Reducers For Class J Fuses**

Equipment	Desired Fuse Catalog Numbers	
Fuse Clips	(Case) Size (Pairs)	
100A	30A	J-13
100/	60A	J-16
200A	60A	J-26 <sup>†</sup>
200A	100A	J-21 <sup>†</sup>
400A	100A	J-41 <sup>†</sup>
	200A	J-42 <sup>†</sup>
600A	200A	J-62 <sup>†</sup>
	400A	J-64 <sup>†</sup>

<sup>†</sup> Not for bolt-in applications.

# JKS - 600Vac, 70-600A, Fast-Acting Fuses

## **Time-Current Curves - Average Melt**

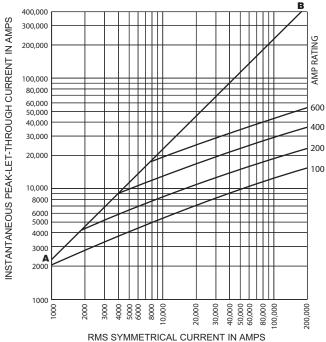


# Limitron™ Class J



# JKS - 600Vac, 70-600A, Fast-Acting Fuses

#### **Current-Limitation Curves**



A-B = ASYMMETRICAL AVAILABLE PEAK (2.3 X SYM RMS AMPS)

#### **Current-Limiting Effects**

Prosp.		Let-Through Current			
S.C.C.	(Apparei	(Apparent RMS Symmetrical Vs. Fuse Rating)			
	100A	200A	400A	600A	
5000	2000	3000	4000	5000	
10,000	3000	4000	6000	9000	
15,000	3000	4000	7000	10,000	
20,000	3000	5000	8000	11,000	
25,000	3000	6000	9000	12,000	
30,000	3000	6000	9000	13,000	
35,000	4000	6000	9000	13,000	
40,000	4000	7000	10,000	14,000	
50,000	4000	7000	10,000	15,000	
60,000	5000	7000	11,000	16,000	
70,000	5000	8000	11,000	17,000	
80,000	5000	8000	12,000	17,000	
90,000	6000	9000	13,000	18,000	
100,000	6000	9000	13,000	18,000	
150,000	6000	9000	14,000	22,000	
200,000	7000	10,000	16,000	24,000	

The only controlled copy of this Data Sheet is the electronic read-only version located on the Bussmann Network Drive. All other copies of this document are by definition uncontrolled. This bulletin is intended to clearly present comprehensive product data and provide technical information that will help the end user with design applications. Bussmann reserves the right, without notice, to change design or construction of any products and to discontinue or limit distribution of any products. Bussmann also reserves the right to change or update, without notice, any technical information contained in this bulletin. Once a product has been selected, it should be tested by the user in all possible applications.